

Five for Friday: Beaten Up Value Stocks

As we typically see in bear markets, valuations can get very cheap as investors sell the good and the bad as they try to raise cash and limit losses. This bear market is no different.

This week?s scan seeks stocks that are down at least 30% this year with cheap valuations, good prospects for forward earnings growth, and a good earnings track record.

Screen Criteria

- EPS Growth next 5 Years >10%
- EPS Growth last 5 Years >10%
- Sales Growth last 5 Years >10%
- Forward P/E <5
- P/E <10
- Price to Cash Flow <10
- PEG <1
- YTD Performance <-30%

| | | | Forward | | | |
|--------|------|-------|------------|------|------|------|
| Ticker | P/E | F P/E | EPS Grwth. | PEG | P/S | P/B |
| DSKE | 6.20 | 4.33 | 25% | 0.25 | 0.19 | 2.01 |
| GSL | 2.26 | 1.86 | 12% | 0.19 | 1.01 | 0.69 |
| NOA | 8.16 | 4.08 | 11% | 0.74 | 0.54 | 1.31 |
| RM | 3.63 | 4.11 | 24% | 0.15 | 0.60 | 0.91 |
| TROX | 3.12 | 3.20 | 23% | 0.13 | 0.49 | 0.79 |

Screen Results

The stocks we chose are all small caps, ranging from \$280 million to \$1.8 billion. Three of the stocks, RM, DSKE, and TROX are down about 50% this year, while the other two are down 30-35%. As a result, their valuations have become more attractive.

Just because these companies are very cheap doesn?t mean they can?t get cheaper. However, at current levels and assuming earnings forecasts are good, these stocks should fare well when the broader markets stabilize.


Company Summaries (all descriptions courtesy SimpleVisor)

Daseke, Inc. (DSKE)

Daseke, Inc. (DSKE) - Trucking

Description Daseles, Inc. provides trans cturing equipment une. It also offers i une. Taxas. hinery, such as construction, mining, and as founded in 2008 and is headsourtered ommercial glass, 1 nber 31, 2021, it op as well as heavy





Hkt Cap (mn) \$310.54

Global Ship Lease, Inc. (GSL)

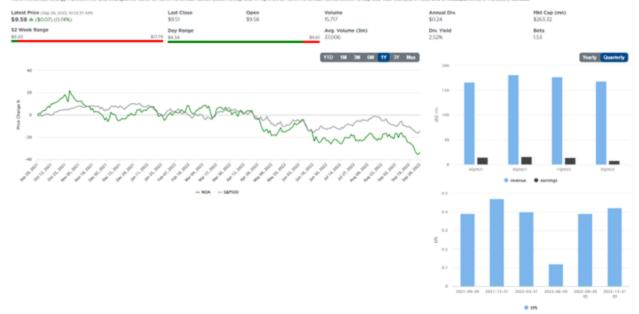
| stest Price (540-25.2022, 8.2023 APO 15.57 ♥ (-\$0.62) (-3.82%) | | Last Close \$16.19 | Open \$15.00 | | Volume 227.918 | Annua \$1,25 | l Div. | Mid Cap (mn) \$573.93 | |
|--------------------------------------------------------------------|-------------------------------------------------------|--------------------------------------------------------------------------------------------------------------------------------------------------------------------------------------------------------------------------------------------------------------------------------------------------------------------------------------------------------------------------------------------------------------------------------------------------------------------------------------------------------------------------------------------------------------------------------------------------------------------------------------------------------------------------------------------------------------------------------------------------------------------------------------------------------------------------------------------------------------------------------------------------------------------------------------------------------------------------------------------------------------------------------------------------------------------------------------------------------------------------------------------------------------------------------------------------------------------------------------------------------------------------------------------------------------------------------------------------------------------------------------------------------------------------------------------------------------------------------------------------------------------------------------------------------------------------------------------------------------------------------------------------------------------------------------------------------------------------------------------------------------------------------------------------------------------------------------------------------------------------------------------------------------------------------------------------------------------------------------------------------------------------------------------------------------------------------------------------------------------------------|-----------------------|-------------|-----------------------------------|------------------|-----------------------|--------------------------|-----------------|
| Week Range 4.62 | \$30.02 | Day Range \$15.30 | | \$16.00 | Avg. Volume (3m) 759.605 | Dev. 10 7.72% | eld | Beta 1.76 | |
| | | | | | YTD 11 3M 6M 17 3Y | Mex | | | Yearly Que |
| 40 | | | | | | | 10 | | |
| 28 | | M | m | | | | 8 | | _ |
| · martin | \sim | here we have a second s | A. | | | | | | |
| " WY M | ~~~ | | V* W | mp | m | <u>~</u> | | | |
| -82 | | | | | | \sim | a — | | |
| | A. T. S. M. A. S. | and a start a start of | Start and a start and | and and and | and and and a start of the second | C. M. MA | NG2001 | HQ2921 142922 | New |
| * ~ ~ * * * * * * | | | 444 148500 | * * * | * * # # # # | · . | | menue 🗣 eurologe | |
| | | | | | | | | | |
| | | | | | | | _ | | - |
| | | | | | | 3 | | | |
| | | | | | | | | | |
| | | | | | | | | | |
| | | | | | | | 2021-09-30 2021-12-31 | 2022-01-11 2022-06-10 | 2022-00-30 2023 |

North American Construction Group Ltd. (NOA)

North American Construction Group Ltd. (NOA) - Oil & Gas Equipment & Services

Description

North American Construction Roug Ltd: prevides equipment meintenance, and mening and heavy construction revision in Canada, the Ubited States, and Australia. The ociginal provides equipment prevides meaning and prevides construction revision in Canada, the Ubited States, and Australia. The ociginal prevides devides and the scheduler prevides equipment, certificat mening, gen-difference prevides entering and mening and heavy construction revision in thologials, in the prevident, are tripic constructions (the distanting benefits) prevides and prevides and explorations, and independent revision and interception mening and heavy construction revision in thologials, interpresentations, and interfactoring, prevides prevides and prevides and prevides and thole prevides that and table scheduling transmissions. The company revision and thole prevides that and table scheduling transmissions. The company revision prevides that and table scheduling transmissions and transmissions prevides that and table scheduling transmissions. The company revision prevides that and table scheduling transmissions, as well conflictation, and represent states transmissions, and exploration scheduling. The company revision and the average represent frequencies and construction scheduling internation scheduling transmissions. As well conflictation, and represent frequencies, as well conflictation, and represent frequencies. The company was formerly known as North American Combinent time Analy 2008. North American Combinent time formals to take and transmission and takenaria in charabian (and takenaria). And takenaria in American Combinent time formals to takenaria and transmission and takenaria and takenaria and takenaria and transmission and takenaria. Analy 2008. North American Combinent time formals to takenaria and takenaria and takenaria and takenaria and takenaria and takenaria and takenaria. Anada and 2008. North American Combinent time formals to takenaria and takenaria analy and takenaria and takenaria and takenaria and takenaria ana



Regional Management Corp. (RM)

Regional Management Corp. (RM) - Credit Services

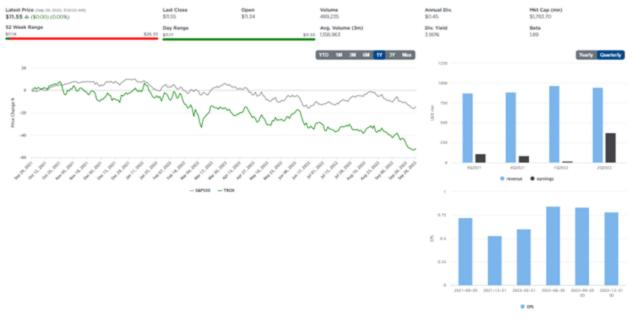
tail loans to rid pro ok and pro oo, as well as r ducts. In addition its loans are sourced the igni, digital allers, ini we ary unemploye rebsite. As of f Latest Price (56) 29.2022, 920 \$27.75 9 (-\$1.32) (-4.536) Last Close \$29.06 Open \$28.61 Volume 4363 Mitt Cap \$265.90 52 Week Range Ony Base Avg. Vol 28.44 34,731 Deta 141 ne (Bes) Div. 3.79 YTD 1M 3M 6M 1Y 3Y Max Yearly Not Change K 1000 74 · revenue • -6

• cm

Tronox Holdings Plc (TROX)

Tronox Holdings plc (TROX) - Chemicals

Throw Reliables in the second second



Disclosure

This report is not a recommendation to buy or sell the named securities. We intend to elicit ideas about stocks meeting specific criteria and investment themes. Please read our <u>disclosures</u> carefully and do your own research before investing.